

BUILDING TRUST

PRODUCT DATA SHEET

Sika AnchorFix®-2+ Tropical

ANCHORING ADHESIVE FOR MEDIUM TO HIGH LOADS

DESCRIPTION

Sika AnchorFix®-2+ Tropical is a solvent and styrene free, epoxy acrylate based, 2-component anchoring adhesive for tropical climate conditions.

USES

Sika AnchorFix®-2+ Tropical may only be used by experienced professionals.

As a fast curing anchoring adhesive for all grades of:

- Rebars / reinforcing steel
- Threaded rods
- Bolts and special fastening systems
- Concrete
- Solid masonry
- Steel

Prior to any application, the suitability of the Sika AnchorFix® Adhesive for the substrate in terms of the desired bond strength, and for the prevention of surface staining or discolouration, must be confirmed by testing in a sample area. This is due to the wide variation of possible substrates, particularly in terms of strength, composition and porosity:

- Hard natural stone
- Solid rock

CHARACTERISTICS / ADVANTAGES

- Fast curing
- Standard guns can be used
- Medium to high load capacity
- ETA Approval available
- Suitable for cracked concrete
- Drinking Water certified
- LEED Attestation available
- Non-sag, even overhead
- Styrene-free
- Low odour
- Low wastage

APPROVALS / STANDARDS

- Bonded injection type anchor according to ETAG 001
 Part 1 and 5 Option 1, ETA-14/0346, Declaration of
 Performance 020205010020000011 5034408 (1138),
 certified by notified product certification body 1020,
 certificate of constancy of performance 1020-CPR 090-032534, and provided with the CE marking.
- Post installed rebar connection according to ETAG 001 Part 1 and 5 TR 023, ETA-13/0779, Declaration of Performance 020205010020000011 5034408 (1138), certified by notified product certification body 1020, certificate of constancy of performance 1020-CPD-090-036698, and provided with the CE marking
- Drinking Water Certificate: Water Regulations Advisory Scheme Ltd. (WRAS) Approval Number: 1604543

PRODUCT INFORMATION

Packaging	380 ml standard cartridge 550 ml standard cartridge	12 cartridges per box 12 cartridges per box
	550 IIII Standard Cartridge	12 cartriages per box
Colour	Component A	grey
	Component B	off-white
	Component A+B mixed	light grey
Shelf Life	15 months from date of production	

Product Data Sheet

Sika AnchorFix®-2+ TropicalDecember 2019, Version 01.01
020205010020000009

Storage Conditions	Stored properly in original, unopened, sealed and undamaged packaging in dry conditions at temperatures between +5 °C and +25 °C. Protect from direct sunlight.
Density	~1.60–1.75 kg/l (component A) ~1.45–1.50 kg/l (component B) ~1.65–1.75 kg/l (component A+B mixed)

TECHNICAL INFORMATION

Compressive Strength	~70 N/mm2 (7 days, +20 °C)		(ASTM D 695)
Modulus of Elasticity in Compression ~7 000 N/mm² (7 days, +20 °C)			(ASTM D 695)
Tensile Strength in Flexure ~29 N/mm² (7 days, +20 °C)		<u></u>	(ASTM D 790)
Tensile Strength	~15 N/mm² (7 days, +20 °C)		(ASTM D 638)
Modulus of Elasticity in Tension	~3 800 N/mm2 (7 days, +20 °C)		(ASTM D 638)
Service Temperature	Long term Short term (1–2 hours)	-40 °C min. / +50 °C max +80 °C	(ETAG 001, part 5)

SYSTEM INFORMATION

System Structure	For design details, please refer to the separate documentation provided:
	"Technical Documentation Sika AnchorFix®-2+ Tropical" Ref: 870 43 07

APPLICATION INFORMATION

Mixing Ratio	Component A : component B = 10 : 1 by volume			
Layer Thickness	~5 mm max.			
Sag Flow	Non-sag, even overhead			
Product Temperature	Sika AnchorFix®-2+ Tropical must be at a temperature of between +15 $^{\circ}$ C and +40 $^{\circ}$ C for application.			
Ambient Air Temperature	+15 °C min. / +40 °C max.			
Dew Point	Beware of condensation. Substrate temperature during application must be at least 3 °C above dew point.			
Substrate Temperature	+15 °C min. / +40 °C	+15 °C min. / +40 °C max.		
Curing Time	Temperature	Open time - T _{gel}	Curing time - T _{cur}	
	+35 °C to +40 °C	3.5 minutes	40 minutes	
	+30 °C to +35 °C	5 minutes	50 minutes	
	+25 °C to +30 °C	7.5 minutes	85 minutes	
	+20 °C to +25 °C	10 minutes	145 minutes	
	+15 °C to +20 °C*	15 minutes	5 hours	
	*Minimum cartridge tempera	ture = +15 °C		

APPLICATION INSTRUCTIONS

SUBSTRATE QUALITY

Mortar and concrete must be older than 28 days. Substrate strength (concrete, masonry, natural stone) must be verified. Pull-out tests must be carried out if the substrate strength is unknown. The anchor hole must always be clean, dry, free from oil and grease etc. Loose particles must be removed from the holes.

Threaded rods and rebars have to be cleaned thoroughly from any oil, grease or any other substances and particles such as dirt etc.

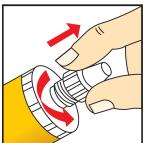
Product Data Sheet

Sika AnchorFix®-2+ TropicalDecember 2019, Version 01.01
020205010020000009

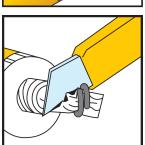


MIXING

Getting the cartridge ready: 380 / 550 ml



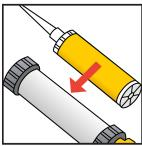
1. Unscrew the cap



2. Cut the film



3. Screw on the static mixer



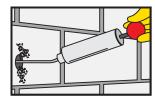
4. Place the cartridge into the gun and start application

APPLICATION METHOD / TOOLS

Anchors in solid masonry/concrete:



1. Drilling of hole with an electric drill to the diameter and depth required. Drill hole diameter must be in accordance with anchor size.

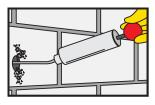


2. The drill hole must be cleaned with a blow pump or by compressed air, starting from the bottom of the hole. (at least 2x)

Important: use oil-free compressors.

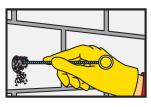


3. The drill hole must be thoroughly cleaned with the special steel brush (brush at least 2x). The diameter of the brush must be larger than the diameter of the drill hole.

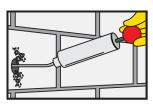


4. The drill hole must be cleaned with a blow pump or by compressed air, starting from the bottom of the hole. (at least 2x)

Important: use oil-free compressors.

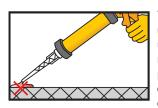


5. The drill hole must be thoroughly cleaned with the special steel brush (brush at least 2x). The diameter of the brush must be larger than the diameter of the drill hole



6. The drill hole must be cleaned with a blow pump or by compressed air, starting from the bottom of the hole. (at least 2x)

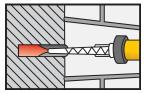
Important: use oil-free compressors.



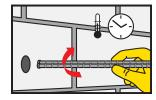
7. Pump approx. twice until both parts come out uniformly. Do not use this material. Release the gun pressure and clean the cartridge opening with a cloth.





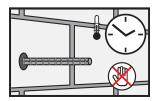


8. Inject the adhesive into the hole, starting from the bottom, while slowly drawing back the static mixer. In any case avoid entrapping air. For deep holes extension tubing can be used.



9. Insert the anchor with a rotary motion into the filled drill hole. Some adhesive must come out of the hole. Important: the anchor

Important: the anchor must be placed within the open time.



10. During the resin hardening time the anchor must not be moved or loaded. Wash tools immediately with Sika® Colma Cleaner. Wash hands and skin thoroughly with warm soap water.

FURTHER DOCUMENTS

For design details, please refer to the separate documentation provided:

Technical Documentation Sika AnchorFix®-2+ Tropical 870 43 05"

BASIS OF PRODUCT DATA

All technical data stated in this Product Data Sheet are based on laboratory tests. Actual measured data may vary due to circumstances beyond our control.

LOCAL RESTRICTIONS

Please note that as a result of specific local regulations the declared data for this product may vary from country to country. Please consult the local Product Data Sheet for the exact product data.

Sika India Pvt. Ltd.

620, Diamond Harbour Road Commercial Complex II Kolkata - 700 034 Tel : +91 33 24472448 Fax : +91 33 23978688

Fax : +91 33 23978688 Mail : info.india@in.sika.com





Product Data Sheet
Sika AnchorFix®-2+ Tropical
December 2019, Version 01.01
020205010020000009

ECOLOGY, HEALTH AND SAFETY

For information and advice on the safe handling, storage and disposal of chemical products, users shall refer to the most recent Safety Data Sheet (SDS) containing physical, ecological, toxicological and other safety-related data.

LEGAL NOTES

The information, and, in particular, the recommendations relating to the application and end-use of Sika products, are given in good faith based on Sika's current knowledge and experience of the products when properly stored, handled and applied under normal conditions in accordance with Sika's recommendations. In practice, the differences in materials, substrates and actual site conditions are such that no warranty in respect of merchantability or of fitness for a particular purpose, nor any liability arising out of any legal relationship whatsoever, can be inferred either from this information, or from any written recommendations, or from any other advice offered. The user of the product must test the product's suitability for the intended application and purpose. Sika reserves the right to change the properties of its products. The proprietary rights of third parties must be observed. All orders are accepted subject to our current terms of sale and delivery. Users must always refer to the most recent issue of the local Product Data Sheet for the product concerned, copies of which will be supplied on request.

SikaAnchorFix-2+Tropical-en-IN-(12-2019)-1-1.pdf

